

Aviat Networks Investor Presentation

Fiscal Q1 2024 December 7, 2023

Forward-Looking Statements

The information contained in this presentation includes forward-looking statements within the meaning of the Private Securities Litigation Reform Act of 1995, Section 21E of the Securities Exchange Act and Section 27A of the Securities Act, including expectations regarding our results for the fiscal year 2024. All statements, trend analyses and other information contained herein about the markets for the services and products of Aviat Networks, Inc. and trends in revenue, as well as other statements identified by the use of forward-looking terminology, including "anticipate," "believe," "plan," "estimate," "expect," "goal," "will," "see," "continue," "delivering," "view," and "intend," or the negative of these terms or other similar expressions, constitute forward-looking statements. These forward-looking statements are based on estimates reflecting the current beliefs of the senior management of Aviat Networks, Inc. These forward-looking statements involve a number of risks and uncertainties that could cause actual results to differ materially from those suggested by the forward-looking statements.

For more information regarding the risks and uncertainties for our business, see "Risk Factors" in our most recent Form 10-K filed with the U.S. Securities and Exchange Commission ("SEC"), as well as other reports filed by Aviat Networks, Inc. with the SEC from time to time. Aviat Networks, Inc. undertakes no obligation to update publicly any forward-looking statement for any reason, except as required by law, even as new information becomes available or other events occur in the future.

Company Overview

Aviat Networks is the leading wireless transport and access solutions provider



NASDAQ Listed: AVNW

3

Headquartered in Austin, TX

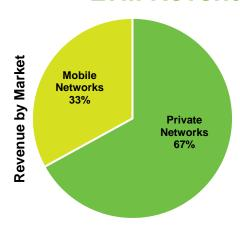
3,000+ Customers Worldwide

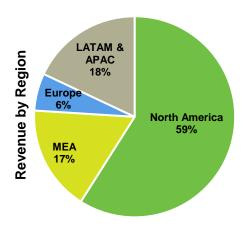
Global Manufacturing Capabilities

Leading Technologies – 200+ Patents

Revenue Summary

LTM Revenue: \$353 Million





Points of Excellence

Lowest Total Cost of Ownership

Unrivaled Microwave Expertise

Mission Critical Solutions Leader

Innovative Products and Services

Over 75 Years of Expertise



Aviat Networks can trace its wireless beginnings back to Lenkurt Electric



Harris Stratex rebrands as **Aviat Networks**



Aviat Networks completes the acquisition of Redline Communications, adding access solutions to its portfolio







Harris Stratex Networks forms as the result of the merger between Harris MCD and Stratex Networks



2020

New management leadership brings the company renewed customer focus and disciplined operating model



Aviat Networks completes the acquisition of **NEC Microwave Division**

A Long History of Wireless Leadership Invigorated by New Leadership and Consistent Execution

NEC Microwave Transaction Summary

Transaction Overview

- Aviat Networks acquired the microwave backhaul business NEC Corporation for \$65.5 million, structured as an asset purchase
 - Anticipate addition of \$140 million in annual revenue
- Transaction closed on November 30, 2023

Financing

- \$23.4 million of Aviat shares priced at \$31.74
 - Subject to 12-month lock-up
- \$42.1 million cash to be funded by delayed draw term loan facility
 - 0.1x net debt Aviat's standalone adjusted EBITDA

Outlook

- Expect first four quarters to contribute \$140 million of annual revenue
 - Revenue to ramp with stronger contribution in first half of Aviat's fiscal 2025
- Expect transaction to be accretive by fourth quarter of integration (Aviat's fiscal 2025 second quarter)
- Aviat to update fiscal 2024 annual guidance in upcoming fiscal 2024 second quarter earnings release

Transaction Significantly Increases Aviat's Scale and Strengthens Position as the Leading Microwave Specialist Company

Combined Financial Profile

Scale

Revenue

Margins

Gross Margin

Profitability

Adj. EBITDA

Leverage

Net Debt / EBITDA



A global provider of wireless transport products and services for 5G, rural broadband, and private networks

NEC Microwave Division

A leader in wireless backhaul networks with extensive installed base and recognized Pasolink brand

Pro-Forma

Aviat +	NEC Microwave Division
The leading global w special	•
Pro-For	rma
.	

~\$493M
$\sim 3444311/1$
WTOOIVI

~33%
Goal to improve margins through the
Aviat Operating Model

Combined business to reach 11-13% by end of Year 2

0.1x net leverage on Aviat's standalone adj. EBITDA

Last Twelve Months

\$353M	
36%	
14%	
-0.7x	

~\$140M
~30%
~0%
NA

Transaction Creates a Larger Company with Global Scale, Increased Operating Leverage, and Stronger Innovation and Ability to Serve

Investment Opportunity

Attractive Global Markets

\$11 billion TAM serving private networks, mobile service providers, and rural broadband network operators around the world



ct

End-to-end portfolio including mission-critical access products and routers, best-in-class microwave radios, and innovative software solutions

Leading Expertise

Relied on by customers globally to help design, plan, install, test, and operate their communication networks

Strong Financials & Balance Sheet

Consistent topline growth and profitability – 12% revenue CAGR since calendar 2019; TTM adjusted EBITDA margin of 14%; No debt

Disciplined
Business Operator

Aviat Operating Model drives continuous improvement, operating leverage, and successful acquisitions

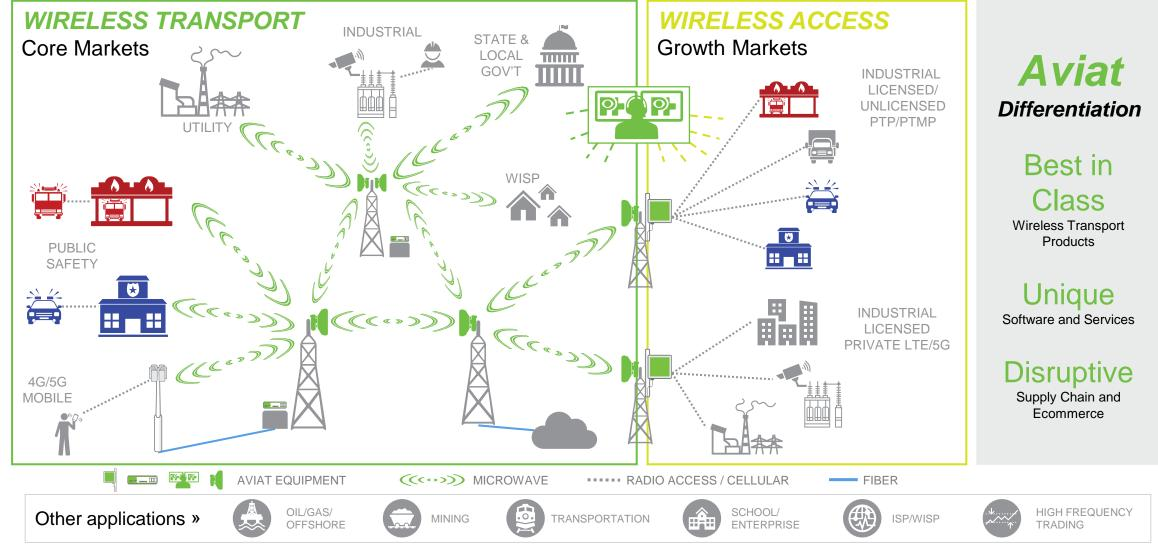
Global Investment in Mission Critical, 5G, and Rural Broadband Networks
Underpin Strong and Growing Demand Environment

Why Aviat Wins

	Aviat's Competitive Advantage	vs. Microwave Specialists	vs. Wireless Generalists
Products	 ✓ Modular radio platform ✓ End-to-end offering of radios, multiband, routers, access ✓ Better RF performance 	 Highly leveraged in chipsets Difficult to create new product variants quickly Unable to invest in routing and other products 	 Microwave not focus Less responsive and agile to bringing radio solutions to market
Software & Services	 ✓ Turnkey services portfolio (design, planning, install) ✓ Software innovations to ease network operations and total cost of ownership (AviatCloud, Assurance software) 	 Product focus and lack of software investment Lack of experience and services make competing in private networks difficult 	Lack focus on dedicated software solutions for transport networks
Supply Chain	 ✓ Core competence – fast deliveries and disruptive go-to-market like the Aviat Store 	 Lack modularity limits supply chain flexibility Unable to create new business models or react to Aviat innovations 	 Microwave supply chain not a priority vs. RAN Cannot react to Aviat innovations

Aviat Provides More Innovation and Better Value Than Our Competitors

Wireless Transport and Access Markets Overview



Aviat Differentiation Aligned with Private Networks, 5G and Rural Broadband

Aviat Product Portfolio



Health Assurance (HAS)

Continuously analyzes the network Detailed reports on network issues Reduces downtime



ProVision Plus

Simplifies network management Easy trouble shooting with multi-layer visualization Quick provisioning allows for rapid deployment



Frequency Assurance (FAS)

Monitors and reports interference Protects against WiFi-6E Improves link performance/uptime

Wireless Transport

Split-Mount Systems

iPasolink, IAG/P3

- · 6 to 38GHz freq. band with carrier aggregation
- · Sub-band free ODU option
- · Modular and scalable indoor units
- · Standard and High Power Outdoor Units
- · No single point of failure configuration.
- Multiband configuration
- · 10 Gbs interfaces

Markets: Mobile Service Providers, Utilities, Public Safety, Oil & Gas. Mining, Transportation



- · Dual Transceiver design in a Single Compact Box
- · Available in Single- or Multi-Band
- Full IP/ MPLS Capabilities
- Software Upgradeable to 20 Gbps
- · 25GbE connectivity

Markets: Mobile Service Providers. WISPs. Utilities, Public Safety, Oil & Gas, Mining, Transportation



Single-Band



Multi- Band



MB-XD

Wireless Access

RDL 6000

Private LTE

- · Power of a Macro in Small Cell footprint
- Scalable EPC
- Ruggedized
- · Low Power Consumption
- Lower TCO

RDL 3000

Virtual Fiber



- High-Capacity up to 440 Mbps
- Nomadic Self-Aligning Antennas ATEX/Hazloc options
- Backhaul

Markets: Utilities, Public Safety, Oil & Gas, Mining, Transportation

Microwave Routers

CTR8000 Series

- Microwave and IP in One Box
- · Fewer Devices for Microwave Transport and Routing
- · Compatible with All-indoor, Split-Mount, and Trunking Architectures
- · IP/ MPLS / Seament Routing
- Up to 10 Gbps





Markets: Mobile Service Providers, WISPs, Utilities, Public Safety, Oil & Gas, Mining, Transportation

Indoor Radio

IRU600, TRP, Eclipse

- Ultra-High Tx Power, +37dBm
- · Compact/expandable antenna branching

Markets: Utilities, Public Safety, Oil &

· Tough, Durable and Dependable

Gas, Mining, Transportation

- Comprehensive native TDM features
- Strong Security (FIPS)





Eclipse

Trunking Systems

STR 4500, OBC2, 7000iP **TRP**

- Split Mount, All-Indoor, and All-Outdoor Trunking Systems
- Up to 16+0, 8+0 with SD
- 10Gbps connectivity
- Flexible aggregation options

Markets: Mobile Service Providers, Utilities, Public Safety, Oil & Gas, Mining, Transportation









Portfolio Focused on Lowering Total Cost of Ownership

How Aviat Lowers Total Cost of Ownership

1. Reduced Tower Footprint

What: Lower power consumption, faster installation, smaller

antennas, reduced tower loading, lower lease costs

How: Fewer boxes, high system gain, Multi-Band

2. Capacity Scalability

What: Less congestion, fewer truck rolls, less hardware

How: Multi-Band, A2C+, on-demand capacity upgrades

3. Integrated Routing

What: Reduced or zero indoor footprint, fewer boxes,

simplified operations, lower power consumption

How: All-Outdoor at the edge, CTR/WTM integrated IP/MPLS



4. Spectrum Fee Savings

What: Reduced recurring spectrum fees

How: Moving capacity from Microwave to E-Band and

Multi-Band

5. Higher Network Reliability

What: Better performance, increased resilience, fewer

outages, faster fault-finding/restoration, lower

OPEX

How: High MTBF, High Availability Routing, Aviat

Assurance Software (HAS, FAS)

6. Simplified Logistics

What: Easy online design and ordering, fast delivery,

Reduced inventory and warehouse costs

How: Aviat Design, Aviat Store, regional stock, on-

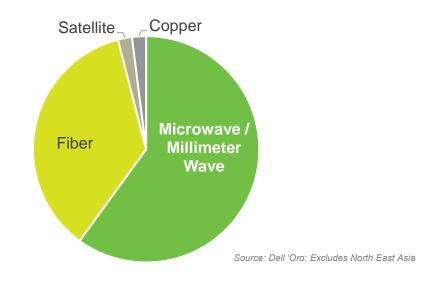
demand capacity and license upgrades



Microwave is a Crucial Backhaul Technology

	Microwave	Fiber
Speed to Deploy	✓	
High Reliability	\checkmark	
Low Latency	\checkmark	
Terrain Flexibility	\checkmark	
Capacity		√
Cost	Per Link	Per Foot

Microwave is ideally suited for missioncritical private networks, rural broadband, and challenging deployment environments Wireless transport accounts for 60% of cellular transport links



Service providers rely on microwave in their networks to provide cost-effective and reliable bandwidth

Microwave Backhaul is Essential in Communication Networks Globally

Aviat's Market Opportunities

Private Networks

- Upgrade cycle in public safety, utilities and other private networks driven by increase bandwidth needs
- Private LTE / 5G market to be \$8B by 2027
- Aviat's end-to-end product and services allow for increasing share of wallet capture and competitive advantage

Mobile Networks & 5G

- Early stages of global 5G upgrade cycle; mobile network data traffic expected to grow at 26% CAGR through 2028
- Wireless transport makes up 60% of cellular transport links
- Microwave radio market for global 5G transport market expect to grow at a 39% CAGR through CY2025

Rural Broadband

- Over \$70 billion in U.S. government funding programs to build out rural broadband networks
- Microwave is a compelling solution for operators to lower total cost of ownership and increase speed to deploy
- Aviat's unique e-commerce platform allows for direct to network operator channel

Aviat Networks is Capturing Additional Market Share Because of Its Innovative Portfolio and Focus on Lowest Total Cost of Ownership

Private Network Summary

Growth Drivers


- Growth in Private LTE and Industrial IoT driven by video and modern applications
- States and municipalities upgrading their public safety communications
 - State and local budgets remain healthy; growing public safety funding
- American Rescue Plan Act (ARPA) funding of \$350 billion for U.S.
 States' water, sewer, public safety, and broadband infrastructure
- Vendor outsourcing and declining microwave expertise creates share of wallet opportunities

Segments Addressed

Public Safety and Security



Oil & Gas
Water
Electric Utilities



National / Regional Government Enterprise





Aviat's Leadership

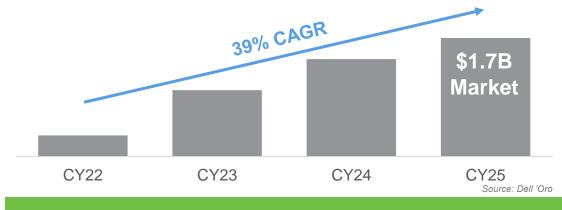
- Mission critical product differentiation
 - Highest powered radios
 - Ruggedized access products
 - IP/MPLS integration
 - Software innovations to simply network management (PV+, HAS, FAS)
- Strong state relationships and global partners
- Differentiated services offerings
 - Network design and testing
 - Install
 - Support
 - Managed services (incl. NOC)

Aviat Offers a Compelling Value Proposition to Private Network Operators

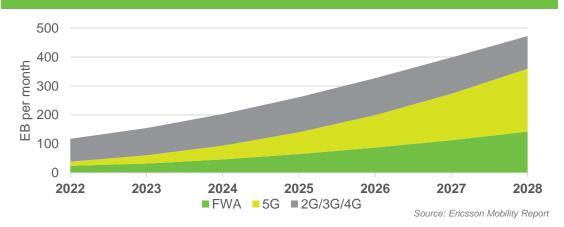
Mobile Networks & 5G Market Summary

- Mobile service provider market driven by increasing bandwidth demand in 4G and 5G networks
 - Data from global networks is anticipated to grow rapidly (26% CAGR) through 2028, driven by 5G adoption and expanding 4G networks
- Aviat's product portfolio enables operators to increase their network capacity while lowering total cost of ownership (TCO)
 - Single-box multi-band lowers tower leasing costs while increase capacity
 - Vendor-agnostic multi-band allows operators to utilize existing radios and layer on Aviat's solution, lowering the barrier to entry for Aviat into a network
 - Multi-band XD enables longer distances between links which helps to minimize total network capex
 - Highest capacity radio available on the market (20 Gbps)
- Aviat's multi-band is up to \$10,000/link lower TCO vs competitive multi-band offerings
 - Superior solution → Less hardware → Lowest TCO





Global Mobile Network Data Traffic

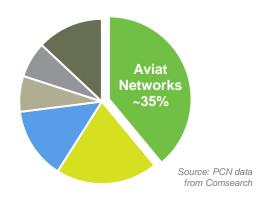


Demand for Wireless Transport Driven by Increasing Data Consumption

Rural Broadband Summary

Aviat E-Commerce Platform Leads Rural Broadband

Aviat is uniquely suited to serve WISPs through its Aviat Store and AviatCloud applications like Design (network planning and product recommendation) and automated radio and license applications



Leading wireless transport share of demand for North American ISPs

Wireless Transport is the Solution

Wireless transport is ideal for rural communities and is lower cost, more reliable, and faster to deploy than fiber

Growing number of Fixed Wireless Access (FWA) deployments favors wireless backhaul

Estimate the USA rural broadband segment to be a ~\$420M TAM in 2024

Over \$70B in Available Funding

\$1.5 Billion CAF II

\$20 Billion Rural Digital Opportunity Fund (RDOF)

\$9 Billion 5G Fund for Rural America

\$42.5 Billion Broadband Equity,
Access, and Deployment
(BEAD) Program

\$635 Million USDA Reconnect Program

Large Investments in Broadband Infrastructure Creates Opportunities for Wireless Transport

Aviat Operating Model Framework

Excellence in

Customer Focus

We listen during the commercial and sales process to understand our customers' needs and use our combined talents, skill and capabilities to create solutions that exceed expectations.

- Standard global VOC process
- Sales Goal planning

Our Actions

Our Processes

- · eCommerce platform
- AviatCare customer service and support

Innovation



We deliver innovative, high-quality solutions that meet key customer segment needs. Voice of customer informs investment decisions. Release to market within budget, timeframe and scope.

- Aviat Operating System for software
- New Product Introduction (NPI) process
- Portfolio management
- Agile development methodology

Talent



We drive a performance culture and invest in our talent management programs to support evolving strategic business needs and implement organizational structures to facilitate results.

- Performance Management Process
- Career Framework
- Talent Management Review
- Employee Ownership Program

Supply Chain



We achieve a competitive advantage by delivering quality products with best-in-class lead-times.

- S&OP Planning
- Next day delivery e-commerce
- Order to Cash process
- Strategic sourcing to meet customer objectives globally

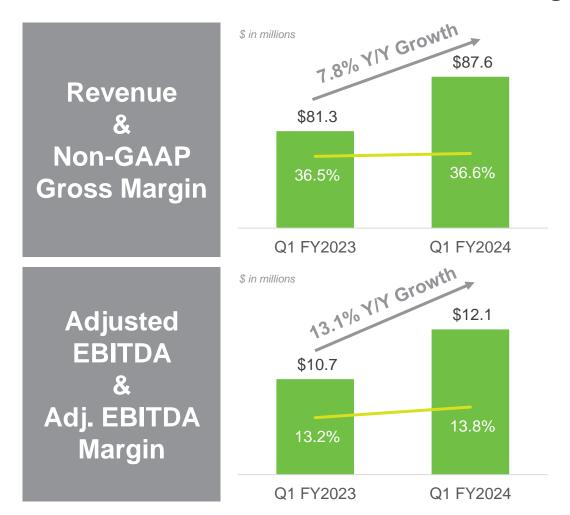
Continuous Improvement | We Strive Everyday...

To improve, innovate and drive cost efficiency to achieve higher performance and to promote our continuous improvement culture

Aviat Operating Model Supports Growth-Centric Culture by Leveraging Continuous Improvement and Driving Competitive Excellence

First Quarter Fiscal 2024 Financial Highlights and Historical Performance

First Quarter Fiscal 2024 Highlights



- Revenue of \$87.6 million, up 7.8% compared to the same period last year
- Record Q1 North America bookings
- GAAP operating income of \$5.5 million, up 41.8% year-over-year
- Adjusted EBITDA up \$12.1 million, up 13.1% compared to the same period last year
- Non-GAAP earnings per share up 16.0% yearover-year
- Strong profit growth from disciplined cost management and topline execution
- Continued to demonstrate consistency and improvements in performance

Laser Focused on Increasing Revenue, Capturing Aviat's Differentiation, Driving Costs Out, and Increasing Overall Shareholder Value

First Quarter Fiscal 2024 Balance Sheet Highlights

(\$'s in millions, except for DSO, DPO and Turns)	Q2 FY22 Actual	Q3 FY22 Actual	Q4 FY22 Actual	Q1 FY23 Actual	Q2 FY23 Actual	Q3 FY23 Actual	Q4 FY23 Actual	Q1 FY24 Actual
Cash Equivalents and Marketable Securities	\$42.3	\$33.8	\$47.8	\$22.9	\$21.4	\$22.5	\$22.2	\$35.5
Third-Party Debt	\$0.0	\$0.0	\$0.0	\$0.0	\$0.0	(\$6.2)	\$0.0	\$0.0
Net Cash and Marketable Securities	\$42.3	\$33.8	\$47.8	\$22.9	\$21.4	\$16.3	\$22.2	\$35.5
Accounts Receivable	\$69.1	\$76.2	\$73.2	\$72.5	\$91.4	\$88.5	\$101.7	\$94.5
Unbilled Receivables	\$42.9	\$45.7	\$45.9	\$50.4	\$53.6	\$63.3	\$58.6	\$61.0
Advance Payments and Unearned Revenue	(\$43.7)	(\$45.7)	(\$42.7)	(\$43.3)	(\$46.7)	(\$48.0)	(\$51.7)	(\$53.7)
DSO's	75	89	88	82	82	98	95	102
DSO's net of Unbilled/Unearned	72	88	90	87	89	110	106	109
Accounts Payable	(\$43.5)	(\$40.6)	(\$42.4)	(\$48.2)	(\$59.8)	(\$61.7)	(\$60.1)	(\$61.8)
DPO's	76	81	76	80	84	103	95	100
Inventory	\$27.4	\$30.5	\$27.2	\$35.0	\$37.1	\$40.9	\$33.1	\$30.7
Turns	7.5	6.5	6.9	6.7	6.5	5.5	6.3	7.0

- Robust cash generation, driven by profitability and lower working capital
- No debt
- Inventory levels reduced as Aviat consumed buffer stock that helped to navigate supply chain issues over the past two years

Asset / (Liability)

Strong Balance Sheet; Consistent Performance Drives Cash Generation

Rolling Trailing Twelve Months Historical Performance

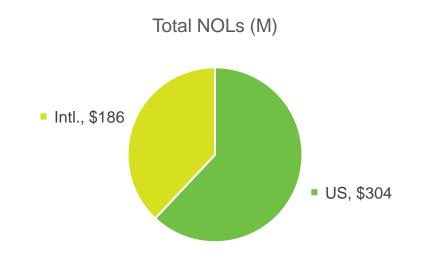
(\$'s million)

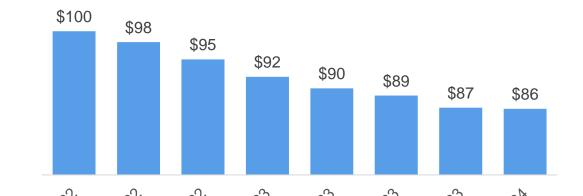


(\$'s million)



Cash Benefit of Historical Net Operating Losses (NOLs)





Deferred Tax Asset on AVNW Balance Sheet

- \$490 million of gross NOLs
- NOL's reduce Aviat's statutory federal and state blended tax rate of ~25% to an effective cash tax rate of ~5%
 - This saved Aviat \$5.9 million in cash taxes in FY22 and \$14.1 million in cash taxes in FY23

- Improved financial performance and outlook for Aviat resulted in a full release of the valuation allowance against U.S. NOLs in Q3 of fiscal 2021
 - A one-time benefit of \$92 million was recognized in Net Income and Deferred Tax Assets

Cash Tax Savings Will Continue for the Foreseeable Future (>5 years) at Levels Commensurate with our Earnings Before Tax Performance

GAAP to Non-GAAP Reconciliation

RECONCILIATIONS OF NON-GAAP FINANCIAL MEASURES (1)

Condensed Consolidated Statements of Operations

(Unaudited)

-Sep-2023 (In thousands, \$31,852 183 43 32,078	% of Revenue except percent 36.4%	30-Sep-2022 ages and per share \$29,454	
\$31,852 183 43		\$29,454	
183 43	36.4%		
43			36.3%
		172	
32,078			
	36.6%	29,626	36.5%
\$6,424	7.3%	\$6,087	7.5%
(146)		(135)	
6,278	7.2%	5,952	7.3%
\$19,237	22.0%	\$17,504	21.5%
(1,505)		(1,531)	
(2,672)		(1,516)	
15,060	17.2%	14,457	17.8%
\$5,547	6.3%	\$3.913	4.8%
1,834		1,838	
2,715		1,516	
644		1,950	
10,740	12.3%	9,217	11.3%
\$641	0.7%	\$3.877	4.8%
(341)	/•	. ,	
300	0.3%	300	0.4%
	2,715 644 10,740 \$641 (341)	1,834 2,715 644 10,740 12.3% \$641 0.7% (341)	1,834 1,838 2,715 1,516 644 1,950 10,740 12.3% 9,217 \$641 0.7% \$3,877 (341) (3,577)

d)					
	29-Sep-2023	Three Mor	30-Sep-2022	% of Revenue	
	(In thousand		tages and per share		
GAAP net income (loss)	\$4,005	4.6%	(\$2,746)	(3.4%)	
Share-based compensation	1,834		1,838		
Merger and acquisition related expense	2,715		1,516		
Restructuring charges	644		1,950		
Other expense, net	802		2,659		
Adjustment to reflect pro forma tax rate	341		3,577		
Non-GAAP net income	\$10,341	11.8%	\$8,794	10.8%	
Diluted net income (loss) per share:					
GAAP	\$0.34		(\$0.25)		
Non-GAAP	\$0.87		\$0.75		
Shares used in computing diluted net income (loss) per share GAAP	11,943		11,200		
Non-GAAP	11,943		11,777		
Adjusted EBITDA:					
GAAP net income (loss)	\$4,005	4.6%	(\$2,746)	(3.4%)	
Depreciation and amortization of property, plant and equipment and intangible assets	1,344		1,468		
Other expense, net	901		2,782		
Share-based compensation	1,834		1,838		
Merger and acquisition related expense	2,715		1,516		
Restructuring charges	644		1,950		
Provision for income taxes	641		3,877		
Adjusted EBITDA	\$12,084	13.8%	\$10,685	13.2%	

⁽¹⁾ The adjustments above reconcile our GAAP financial results to the non-GAAP financial measures used by us. Our non-GAAP net income excluded share-based compensation, and other non-recurring charges (recovery). Adjusted EBITDA was determined by excluding depreciation and amortization on property, plant and equipment, interest, provision for or benefit from income taxes, and non-GAAP pre-tax adjustments, as set forth above, from GAAP net income. We believe that the presentation of these non-GAAP items provides meaningful supplemental information to investors, when viewed in conjunction with, and not in lieu of, our GAAP results. However, the non-GAAP financial measures have not been prepared under a comprehensive set of accounting rules or principles. Non-GAAP information should not be considered in isolation from, or as a substitute for, information prepared in accordance with GAAP. Moreover, there are material limitations associated with the use of non-GAAP financial measures.













WWW.AVIATNETWORKS.COM